

Q3 2023 – Conference Call Note

Dr. Christian Hartel (CEO), Dr. Tobias Ohler (CFO) October 26, 2023

Disclaimer

The information contained in this presentation is for background purposes only and is subject to amendment, revision and updating. Certain statements and information contained in this presentation may relate to future expectations and other forward-looking statements that are based on management's current views and assumptions and involve known and unknown risks and uncertainties. In addition to statements which are forward-looking by reason of context, including without limitation, statements referring to risk limitations, operational profitability, financial strength, performance targets, profitable growth opportunities, and risk adequate pricing, other words such as "may, will, should, expects, plans, intends, anticipates, believes, estimates, predicts, or continue", "potential, future, or further", and similar expressions identify forward-looking statements. By their nature, forward-looking statements involve a number of risks, uncertainties and assumptions which could cause actual results or events to differ materially from those expressed or implied by the forward-looking statements. These include, among other factors, changing business or other market conditions and the prospects for growth anticipated by the Company's management. These and other factors could adversely affect the outcome and financial effects of the plans and events described herein. Statements contained in this presentation regarding past trends or activities should not be taken as a representation that such trends or activities will continue in the future. The Company does not undertake any obligation to update or revise any statements contained in this presentation, whether as a result of new information, future events or otherwise. In particular, you should not place undue reliance on forward-looking statements, which speak only as of the date of this presentation.



Front page:

WACKER Expands Specialty Silicone Production in Zhangjiagang, China. Investments of some €150 million have been earmarked for the expansion project. The new facilities are scheduled to come on stream in the second half of 2025.

WACKER Q3 2023 Highlights

Financials



Operations



Sustainability /



€1.52bn

Sales (-29% yoy) Driven primarily by lower ASP and volumes

€152m

EBITDA (Q3 2022 €457m)

€0.56

EPS (Q3 2022 €5.08) 10.0%

EBITDA Margin (Q3 2022 21.4%)

€164m

Net Debt (-€409m 31.12.22)

Continued Headwinds

Chemicals held back by ongoing weak demand

Much Lower Solar-Grade Polysilicon ASP

Resilient Semi volumes and prices

High Energy and Trailing Raws

Continue to weigh on P&L

WACKER shortlisted for the German Sustainability Prize in 2023

Continued progress achieved towards ambitious Net Zero Target by 2045

Difficult markets in Q3 Persist

FY 2023 Guidance Confirmed at Lower Half of Prior Range



Updated FY 2023 Group Guidance

- Sales at about €6.5bn (previously €6.5 6.8bn)
- EBITDA at €0.8 0.9bn (previously €0.8 1.0bn)
- Other financial KPIs unchanged



WACKER Expands Specialty Silicone Production

- Investments of some €150m for the expansion in Zhangjiagang, China
- The new facilities are scheduled to come on stream in H2 2025

Profit & Loss Statement EBITDA of €152m in Q3 2023

Profit & Loss (€m)

	Q3 2023	Q3 2022
Sales	1,523	2,132
Gross profit from sales	198	488
Gross margin	13.0%	22.9%
EBITDA	152	457
EBITDA margin	10.0%	28.8%
EBIT	49	351
EBIT margin	3.2%	16.4%
Net income	34	259
EPS	0.56	5.08

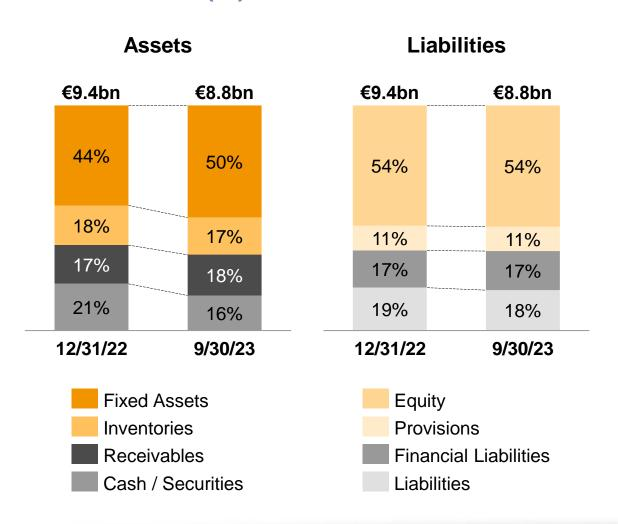
Comments

- Sales -29% yoy
 Volume/Mix -7%, Price -19%, FX -3%
- ▶ EBITDA -67% yoy
 Result primarily defined by lower ASPs and volumes



Balance Sheet Composition Resilient Financials with €4.7bn in Equity and €1.4bn in Liquidity

Balance sheet (%)

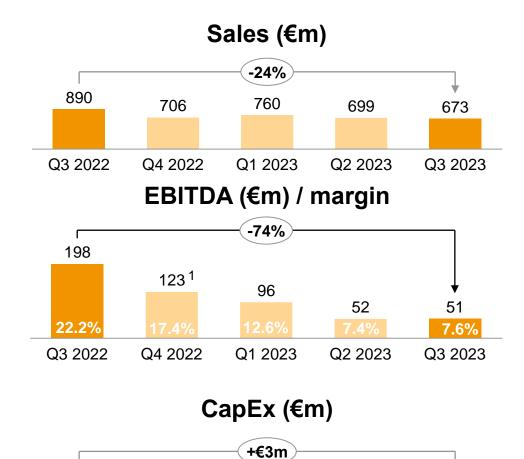


Characteristics 9/30/23

- Cash & Securities: High level of liquidity at €1.4bn
- Net Working Capital: Lower by €100m to €1.6bn
- Pension Provisions: Lower by €70m to €700m
- Shareholder Equity: Lower to €4.7bn following €596m dividend paid in Q2



SILICONES No Demand Recovery



40

Q1 2023

49

Q2 2023

Q3 2023

Highlights Q3

- Weak demand across all regions
- Prices under pressure for Standards, some negative pricing effects from Specialties
- EBITDA burdened by demand-driven adverse mix effects, low output, trailing higher raw material costs

Updated Outlook 2023

- Sales of €2.7 2.8bn with an EBITDA margin of around 8%
- Lower volumes in Specialties, significantly lower ASP in Standards
- Year-end seasonality

1) Q4 2022 EBITDA includes +€72m from the revaluation of an at equity JV participation in China



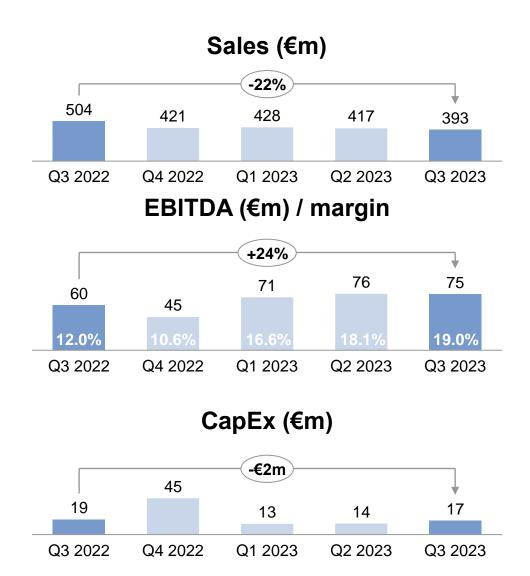
Q3 2022

67

Q4 2022

POLYMERS

Defending Margins in a Weak Demand Environment



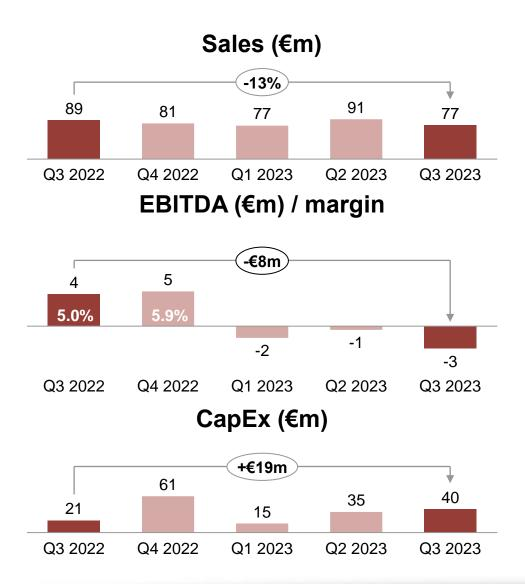
Highlights Q3

- Volumes yoy & qoq comparable, lower ASP drives sales development
- Weak market demand particularly in Europe
- EBITDA higher yoy, mainly from positive net pricing benefits and PY plant turnaround

Outlook 2023

- Sales between €1.6 1.7bn with an EBITDA margin around 17%
- Lower ASP and volumes yoy
- Year-end seasonality

BIOSOLUTIONSWeaker Demand than Expected



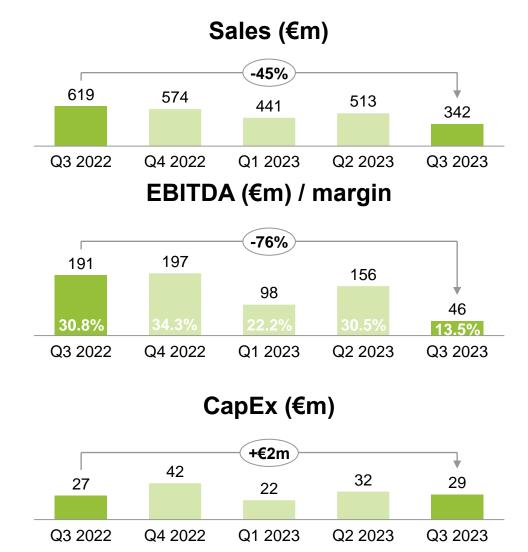
Highlights Q3

- Continued weaker demand for established products
- EBITDA burdened by upfront costs related to the German pandemic preparedness plan and digitalization
- ADL integration on track

Updated Outlook 2023

- Low-single-digit % sales growth with continued growth in biologics, driven by BioPharma and ADL acquisition
- EBITDA below prior year following upfront, integration, and digitalization costs

POLYSILICON Significantly Lower Prices for Solar-Grade Polysilicon



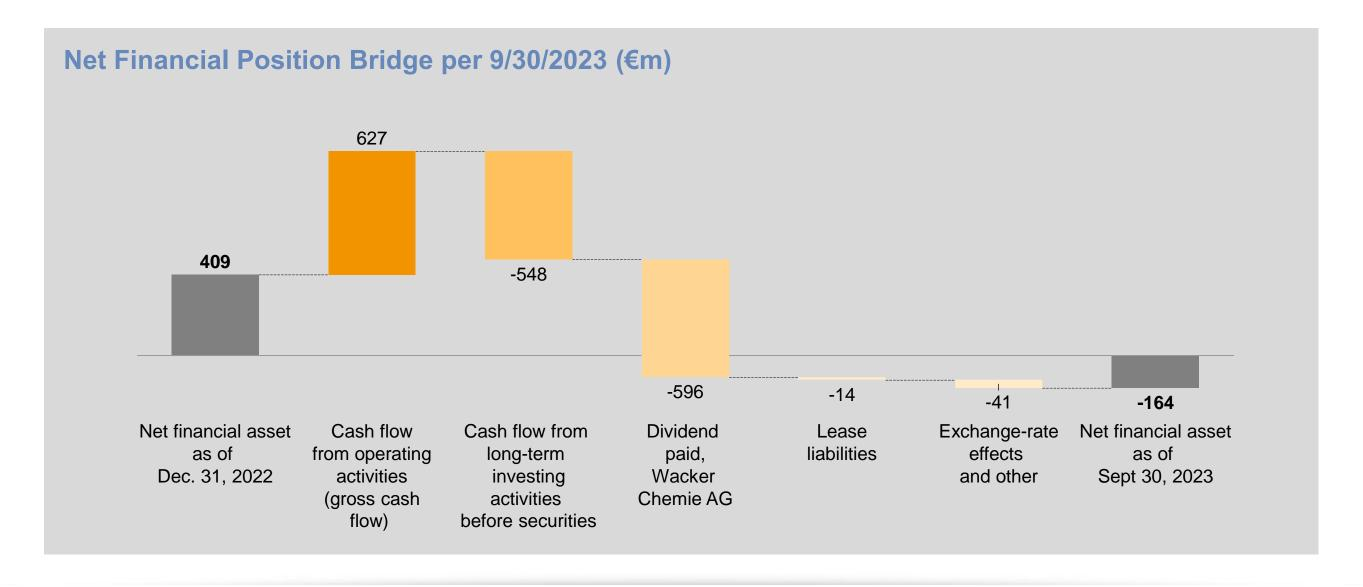
Highlights Q3

- Sequential EBITDA declines mainly due to lower prices
- Lower production volumes due to plant maintenance
- Ongoing solar market price differentiation

Updated Outlook 2023

- Sales of €1.6bn with an EBITDA between €300 350m.
- Significantly lower solar ASP YoY

Net Financial Position Strong Cash Conversion in Q3 as Working Capital Unwinds



Appendix Guidance FY 2023 Confirmed, Sales & EBITDA Expected in Lower Half of Prior Range

In €m	FY 2022	Outlook 2023		
Sales	8,209	At about €6.5bn (previously: €6.5 – 6.8bn)		
EBITDA	2,081	€0.8 – 0.9bn (previously: €0.8 – 1.0bn)		
EBITDA margin (%)	25.4	Substantially lower than last year		
Net cash flow	439	Positive, substantially lower than last year		
CapEx	547	Around €650m		
Net financial Assets	409	Low net financial debt		
Net Income	1,282	Markedly lower than last year		
Depreciation	402	Around €450m		
ROCE (%)	34.7	Lower than cost of capital		
Tax Rate (%)	20.7	Around 20%		

Appendix WACKER Q3 2023 Results

In €m	Q3 2023	Q3 2022	% YoY
Sales	1,523	2,132	-29%
EBITDA reported	152	457	-67%
EBITDA-Margin	10.0%	21.4%	
EBIT	49	351	-86%
EBIT-Margin	3.2%	16.4%	
Net income for the period	34	259	-87%
EPS	0.56	5.08	-89%
CapEx	155	131	18%
Net Cash Flow	128	296	-57%
Net Debt	164	-394	n.a.



Appendix Q3 2023 Results – Breakdown by Business

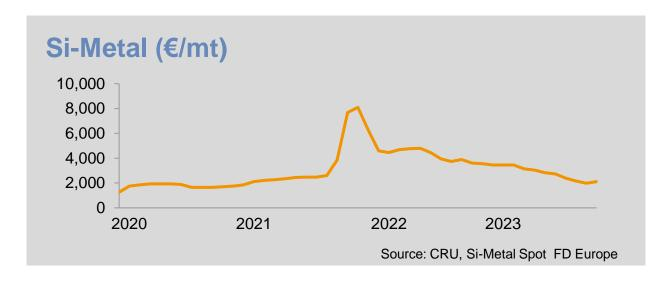
	Sales			EBITDA				EBITDA Margin (%)					
In €m / %	Q3/23	Q3/22	% YoY	Q2/23	% QoQ	Q3/23	Q3/22	% YoY	Q2/23	% QoQ	Q3/23	Q3/22	Q2/23
Chemicals	1,066	1,394	-23%	1,115	-4%	126	258	-51%	128	-1%	11.8	18.5	11.4
SILICONES	673	890	-24%	699	-4%	51	198	-74%	52	-1%	7.6	22.2	7.4
POLYMERS	393	504	-22%	417	-6%	75	60	24%	76	-1%	19.0	12.0	18.1
BIOSOLUTIONS	77	89	-13%	91	-15%	-3	4	n.a.	-1	n.a.	-4.0	5.0	-0.6
POLYSILICON	342	619	-45%	513	-33%	46	191	-76%	156	-70%	13.5	30.8	30.5
Others	40	41	0%	38	6%	-18	4	n.a.	-27	-33%	-45.3	9.6	-71.6
Consolidation	-4	-10	-65%	-4	-10%	1	0	n.a.	-1	n.a.	-25.7	0.0	12.8
WACKER Group	1,523	2,132	-29%	1,753	-13%	152	457	-67%	256	-41%	10.0	21.4	14.6

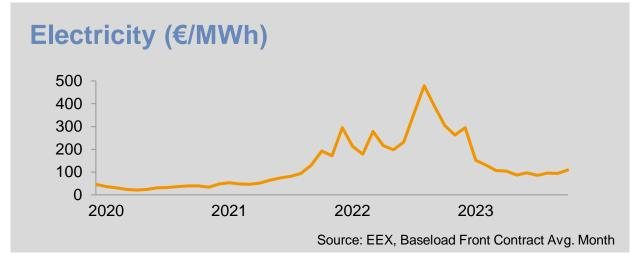
Appendix Strong Growth of Global PV Markets in 2023 Expected

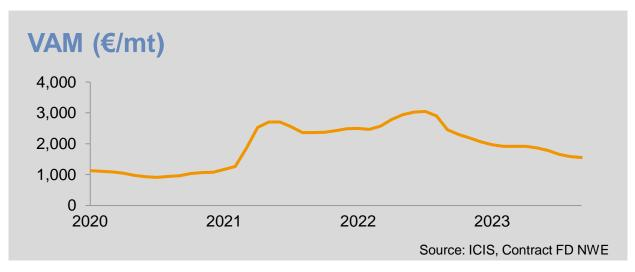
Country	2019	2020	2021	2022	2023 e
Germany	4.0	4.8	5.3	7.3	10 – 13
Spain	4.7	2.6	3.8	6.9	7 – 10
Europe other	13.0	13.0	19.9	28.8	33 – 37
Europe total	21.7	21.2	29.0	43.0	50 – 60
USA	13.3	19.2	25	20.2	30 - 35
Japan	7.5	8.2	7.5	6.5	6 – 8
China	30.1	48.2	54.9	87.4	140 – 160
India	7.3	3.5	12.0	14.0	10 – 15
Rest of World	34.1	40.7	41.6	78.9	94 –102
Total	118 GW	140 GW	170 GW	250 GW	330 – 380 GW

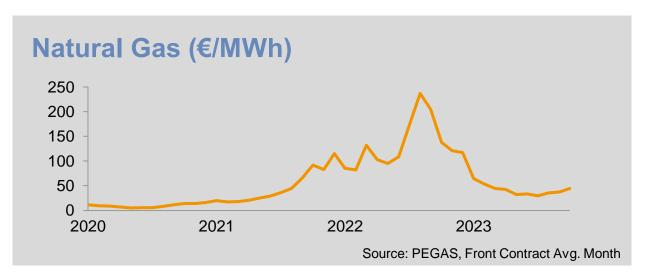
Sources: market surveys, industry announcements, WACKER estimates

Appendix Key Raw Materials, Power and Gas









WACKER: Issuer, Contact and Additional Information

Issuer and Contact

INVESTOR RELATIONS CONTACTS

Joerg Hoffmann, CFA

Tel. +49 89 6279 1633 | joerg.hoffmann@wacker.com

Scott McCollister

Tel. +49 89 6279 1560 | scott.mccollister@wacker.com

Wacker Chemie AG Hanns-Seidel-Platz 4, D-81737 Munich

investor.relations@wacker.com

Additional Information



ISIN DE000WCH8881

WKN WCH888

Deutsche Börse WCH

Financial Calendar

03/12/24 FY 2023 Results

04/25/24 Q1 2024 Results

05/08/24 Annual General Meeting, Munich

07/26/24 Q2 2024 Results **10/29/24** Q3 2024 Results

Publications









CUSTOMER MAGAZINE **FACTBOOK**

ANNUAL REPORT & ESG DISCLOSURES

SQUARE APP